

QUALITY • SERVICE • TIMING - phone (877) 777-9130

Manufacturer-Direct

Providing Industrial Furniture, Lift tables, Ergonomic Work Benches, and much more...



Page 1



Standard & Custom Solutions to meet your specific needs!!

(Adjustable-Height Tables) Models A-107P

rollulos dos

RDM Industrial Products Inc.

QUALITY • SERVICE • TIMING - phone (877) 777-9130

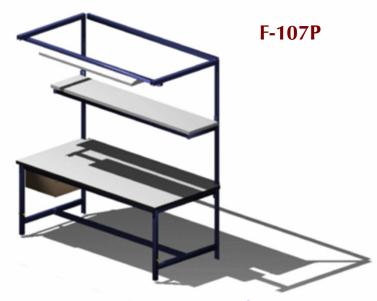
A-107P



Our Ergonomic Adjustable Height Workstation

Options:

Electrical or Manual Hydraulic Lift Control ESD Laminate Work Surface Clean Room Compatible Power Strip • 8 or 16-Outlet 180 Degree Rolled Front Edge Plastic-Laminated Utility and File Drawer Metal Utility and File Drawers ABS Plastic Modular Drawer System Lower Shelf (Half or Full)



Our Most Versatile Fully Adjustable Bench System

Options:

Adjustable Height Work Surface and Adjustable
Upper Shelf
Adjustable or Fixed Lamp Fixture
ESD Laminate Work Surface
Clean Room Compatible
Power Strip • 8 or 16-Outlet
180 degree rolled front edge
All Drawer Options (See Accessories Section)
Lower Shelf (Half or Full)

www.rdm-ind.com

Page 2



A-107P & F-107P Samples (Adjustable-Height Tables)

Page 3

EXIT

Suojinjos dos

RDM Industrial Products Inc.

QUALITY • SERVICE • TIMING - phone (877) 777-9130

A-107P & F-107P Workstation Samples...













& i-107P-BOOM (Adjustable-Height Tables)

Page 4

EXIT

volivlos dos

RDM Industrial Products Inc.

QUALITY • SERVICE • TIMING - phone (877) 777-9130

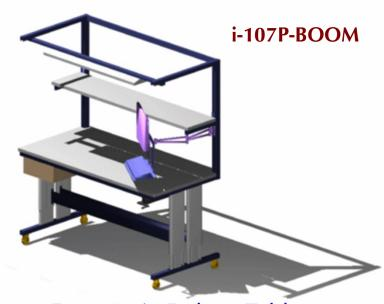
i-107P



ADA Ergonomic Adjustable Height Workstation

Options:

Electrical or Manual Hydraulic Lift Control ESD Laminate Work Surface Clean Room Compatible Power Strip • 8 or 16-Outlet 180 Degree Rolled Front Edge Plastic-Laminated Utility and File Drawer Metal Utility and File Drawers ABS Plastic Modular Drawer System Lower Shelf (Half or Full)



Ergonomic Deluxe Table with Overhead Boom

Options:

Adjustable Height Work Surface and Adjustable
Upper Shelf
Adjustable or Fixed Lamp Fixture
ESD Laminate Work Surface
Clean Room Compatible
Power Strip • 8 or 16-Outlet
180 degree rolled front edge
All Drawer Options (See Accessories Section)
Lower Shelf (Half or Full)

i-107P Lift Table Samples (Ergonomic Adjustable Tables)

Page 5

EXIT

Suophlos do

RDM Industrial Products Inc.


QUALITY • SERVICE • TIMING - phone (877) 777-9130

i-107P Workstation Samples...













Models A-109P & A-109P (Standard & Economy)

Page 6

EXIT

RDM Industrial Products Inc.

QUALITY • SERVICE • TIMING - phone (877) 777-9130





Our Most Popular WorkBench Model for General Use

Options:

nolivios gots

ESD Laminate Work Surface
Clean Room Compatible
Power Strip • 8 or 16-Outlet
180 Degree Rolled Front Edge
Plastic-Laminated Utility and File Drawers
Metal Utility and File Drawers
ABS Plastic Modular Drawer System
Casters/Rollers (Mobility)
Lower Shelf (Half or Full)
Common Sizes:

Depth (Front-to-Back): 30", 36", 48", 60" Width (Left-to-Right): 36", 48", 60", 72", 96" Height: 30"(Desk), 34"(ADA/ High Seating), 36"(Standing/ High Seating)



Light Duty WorkBench for General Use (Economy Model)

Options:

ESD Laminate Work Surface
Clean Room Compatible
Power Strip • 8 or 16-Outlet
180 Degree Rolled Front Edge
Plastic-Laminated Utility and File Drawers
Metal Utility and File Drawers
ABS Plastic Modular Drawer System
Casters not recommended for this model...

Common Sizes:

Depth (Front-to-Back): 30", 36", 48" Width (Left-to-Right): 36", 48", 60", 72", 96" Height: 30"(Desk), 34"(ADA/ High Seating), 36"(Standing/ High Seating)

& F-103P (Standard & Economy) Models F-103P

RDM Industrial Products Inc.

QUALITY • SERVICE • TIMING - phone (877) 777-9130



Added Surface Space with Additional Overhead Shelf

Options:

goin/os dos

ESD Laminate Work Surface

Clean Room Compatible

Power Strip · 8 or 16-Outlet

180 Degree Rolled Front Edge

Plastic-Laminated Utility and File Drawer

Metal Utility and File Drawers

ABS Plastic Modular Drawer System

Bin Panel (Half or Full)

Lamp Fixture

Front Shelf Supports

Lower Shelf (Half or Full)

More Information at Right...



Light Duty Bench Model for General Use (Economy Model)

Options – Both models above:

Same as Options at Left

Casters not recommended for Economy model...

Common Sizes:

Depth (Front-to-Back): 30", 36", 48", 60" Width (Left-to-Right): 36", 48", 60", 72", 96" Height: 30"(Desk), 34"(ADA/ High Seating),

36"(Standing / High Seating)

Upper Shelf Depth: 12" for 30"deep unit

15" for 36" deep unit

Upper Shelf Height: 20"

All dimensions above are customizable...

Page 7



Shelf) -103PL/DS & Removable Ri ouble Upper Shelf Unit & Removable

Page 8

EXIT

S nolivios do

RDM Industrial Products Inc.

QUALITY • SERVICE • TIMING - phone (877) 777-9130





Added Surface Space with Double Overhead Shelves

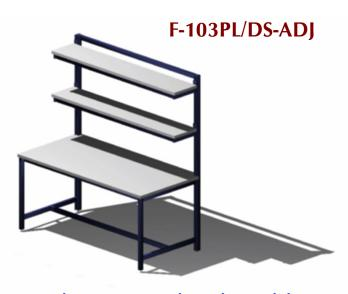
Options:

Adjustable Height Work Surface and Adjustable
Upper Shelf
Adjustable or Fixed Lamp Fixture
ESD Laminate Work Surface
Clean Room Compatible

Power Strip • 8 or 16-Outlet 180 degree rolled front edge

All Drawer Options (See Accessories Section)

Lower Shelf (Half or Full)



Workstation with Adjustable Double Upper Shelves

Options:

Adjustable Height Work Surface
Overhead Boom with Lamp Fixture
ESD Laminate Work Surface
Clean Room Compatible
180 degree rolled front edge
All Drawer Options (See Accessories Section)
Lower Shelf (Half or Full)
Adjustable Bin Rail & Bins
Adjustable Power Rail



QUALITY • SERVICE • TIMING - phone (877) 777-9130

Removable WorkBench Riser / (Upper Shelves)

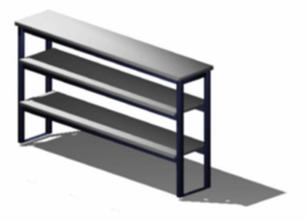


Double Lab Shelf Unit with Containment Curbs



Custom Built to Match any Table Width





Page 9



WorkBench Accessories



RDM Industrial Products Inc.

QUALITY • SERVICE • TIMING - phone (877) 777-9130

Here are a few of our Standard Table Accessories...



Metal Drawers



Manual Hand Crank or Electric Switch Hydraulic Lift System



Articulating Monitor & Keyboard Tray – Mouse Tray is Optional



Tool Boards




ABS Plastic Drawers



Tilting Tops – Hydraulic or Manual Control




Bin Panel Storage
Tote Bins Optional



Power Outlets



Plastic-Laminated
Drawers



Adjustable-Height, Manual w/ Leg Pins



Top Options:
Plastic Laminate
Static-Dissipative
Chemical-Resistant
Solid Surface
Butcher Block



Overhead Light Booms



Caster Options: Standard, Brakes, Total Locking – Wheels for All Environments...



Flow Rack Shelves
Fixed or Adjustable



Removable Riser (Upper Shelf)





WorkBench Accessories



RDM Industrial Products Inc.

QUALITY • SERVICE • TIMING - phone (877) 777-9130

More Table Accessories...



Tool Trolleys
Tool Balancers



Articulating Bin Panel - Bins Sold Sep.



Articulating Monitor (Old Style CRT) & Keyboard Tray





Tool Balancers – Available in three Sizes for Tools Ranging in Size from .5 to 5 lbs.



Articulating Storage Tray System



Articulating Flat
Monitor Stand
with Keyboard
Tray – Mouse Tray
Optional
Ergonomic





Status Indicator Lamp Systems



Air Manifolds



Tilting Tops -Hydraulic or Manual


Page 11





QUALITY • SERVICE • TIMING - phone (877) 777-9130

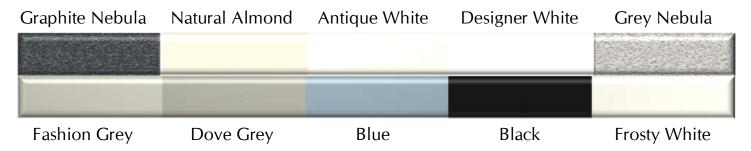
Metal Frame Finish Options:



Need to Match Your Own Finish ?? Custom Colors Available at No Additional Cost, for Orders of Ten or More Units...

Work Surface Finish Options:

We offer many work surface options, including Plastic Laminated, ESD Static Dissipative, Chemical Resistant, Solid Surfaces (i.e. Corian), Epoxy Resin & Trespa Laboratory Tops, Stainless Steel, Galvanized Metal, Solid Wood (i.e. Butcher Block), and many more...











QUALITY • SERVICE • TIMING - phone (877) 777-9130

A Little History About Us...

RDM Industrial Products, Inc. provides an array of quality industrial furniture and support products to the Advanced Technology, Biotechnology, Electronics, Healthcare, and many other private and commercial industries. Established in 1977, RDM has been in the California Bay Area for over 30 years. Our facility is conveniently located in the heart of the Silicon Valley and can provide your company with the quality products and services you demand quickly. We specialize in shipping our products to locations nationwide on demand and on time.

Our company slogan / goals are:

QUALITY • SERVICE • TIMING

As a manufacturer of industrial furniture, we produce workbenches, lab tables, technician workstations, lift tables, laminar flow stations with HEPA filtration, We also manufacture commercial cabinets (European-style with slab type doors), service counters, reception counters, conference tables, countertops, display and store fixtures, and laboratory cabinets and tops.

As a distributor, we offer many of the peripheral products that compliment our manufactured products, such as laboratory and cleanroom seating, storage cabinets, file cabinets, wire shelving, carts, ESD static control products, and many ergonomic solutions such as foot rests, keyboard holders, flat screen monitor stands, CRT monitor stands. As a registered California Small Business, RDM Industrial Products is ready to help you with your projects. If you are local to the Bay Area, we invite you to visit our showroom, located near the Heart of Silicon Valley at 1652 Watson Court in Milpitas, California, where you can view our many styles of lab tables, workstations, workbenches and their accessories. Here you can see our specialty table models in action, like our ergonomic lift table which is equipped with an electronically-operated hydraulic lift system (Model A-107P, Lift Table), or our double sided workstation (Model T-101P), ball-transfer tables, heavy duty tables, LAN workstations, laminar flow stations, and much more. We also have many of the peripheral products that we offer on display, such as Seating, Shelving, Material Handling, Cabinets, and ESD (Static Control) items.

Please browse through our web site and feel free to call us (408-945-8400) with any questions you may have regarding our products or services. We will gladly provide you with a quote on all items you may be interested in. Thank you for your time and interest with RDM Industrial Products...

We look forward to hearing from you... The RDM Crew!!

www.rdm-ind.com

Page 13

